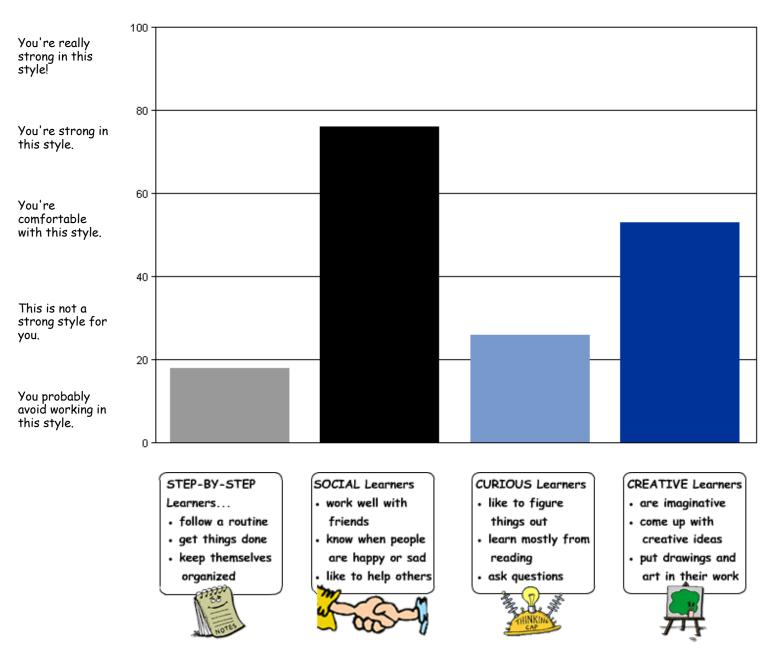
| <br>G | A Strong & Aggs     | Learning Style Inv<br>for Elementary Stu<br>Learner Profile – STUDENT | dents™             | Student Number<br>7957 |
|-------|---------------------|---|--------------------|------------------------|
|       | Student Report for: | MONICA HUNAN  | Your strongest sty | le is: SOCIAL          |
|       | Teacher:            | Taylor  |                    |                        |

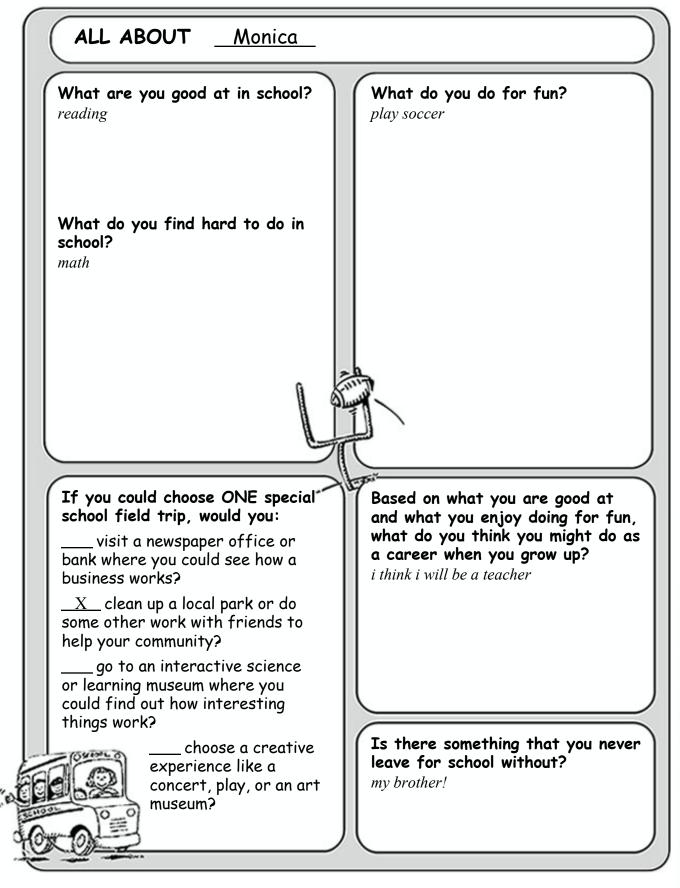
Dear MONICA,

Congratulations, MONICA! You have just discovered your Learning Style. Knowing your learning style will help you solve all kinds of learning challenges, from finding the best way to study for a test on state capitals to learning how to make a great pizza from scratch. Knowing your learning style is a key to being successful in life and achieving the things you want.

## WHAT DO YOUR RESULTS MEAN?



©copyright 2010 Thoughtful Education Press, LLC. All rights reserved. Reproduction of any or all sides of this booklet by any process is unlawful without the written permission of Thoughtful Education Press, LLC.



A "STEP-BY-STEP" ACTIVITY

## 1, 2, 3 ... ALL ABOUT ME!

Now that you have completed the activity and thought carefully about your particular learning style, take a few minutes and write down three important things that you have learned about your learning style.

<u>i am good at working with my friends</u>

2. <u>i am helpful</u>

3 <u>i am good at telling how people feel</u>



|  | <b>DIFFERENT</b> ,<br><b>BUT DEFENSE</b><br>Sit down with a classmate who has a<br>different learning style and discuss how<br>your styles are similar and different.<br>Record the differences and similarities<br>below. |  |
|--|--|--|
| How is my style <u>different</u> from<br>my classmate's style?<br><i>i like to talk about stuff before i start</i><br><i>it.</i> | How is my classmate's style<br><u>different</u> from my style?<br><i>jenny like to get right to work!</i>  |  |
| How are our styles <u>similar</u> ?<br>we both like when the teacher writes directions on the board.                             |  |  |



## THINKING ABOUT STYLE

Think back on a time when you learned a new skill like playing a sport, learning an instrument, or playing a computer game. Or maybe you'd rather think about a lesson at school like multiplying numbers, learning how to write cursive, or understanding the solar system.

Now take a few minutes to think about how your special learning style helped you learn this new skill or school lesson. When you finish, find a classmate and share your story about how you learned this new skill or lesson using your learning style.

The new skill or lesson I learned: <u>soccer</u>

My learning style: <u>social</u>

This is how my learning style helped me when I learned this new skill or lesson: <u>Being social helped me work hard with my team.</u>



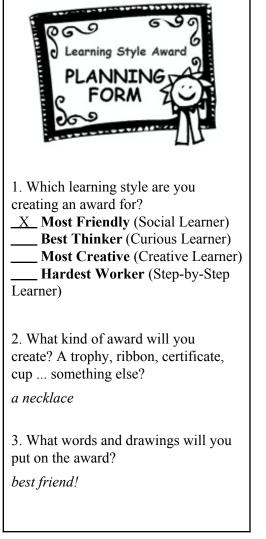




## AWARD-WINNING STYLE!

Congratulations! You have just been hired by the Learning Style Award Company. Your first assignment is to create a special award for students who have your learning style. Think carefully about your learning style. What type of award would be perfect for your style? What illustrations would you use? What will the words say?

Take a few minutes to fill out the planning form and then get busy creating the award in the space below.





@copyright 2010 Thoughtful Education Press, LLC. All rights reserved. Reproduction of any or all sides of this booklet by any process is unlawful without the written permission of Thoughtful Education Press, LLC.

he Learning Style Inventory for Elementary Students